Telling the CPQCC Story

Communicating your great achievements!



Improving how we communicate



Highlight all of **YOUR** hard work improving care and outcomes for California's most vulnerable infants.



Ensure consistent language throughout all of CPQCC's products to communicate a clear and accurate message.

our members... ... California saw significant improvement in neonatal care between 2006-2015! reduction 21% in mortality rates for VLBW infants reduction in the rate of healthcareassociated infections reduction **29**% in severe intraventricular hemorrhage reduction in hypothermic admissions CADCC

Thanks to the hard work of

What are we talking about today?

Agenda items



Website redesign

• An exciting new look and feel plus streamlined content



Improving email communication

- Reducing volume
- Targeting our audience
- Giving you the information you need



Data team survey

• Recommendations on how to structure your team and allocate time for data abstraction and entry

Website Redesign

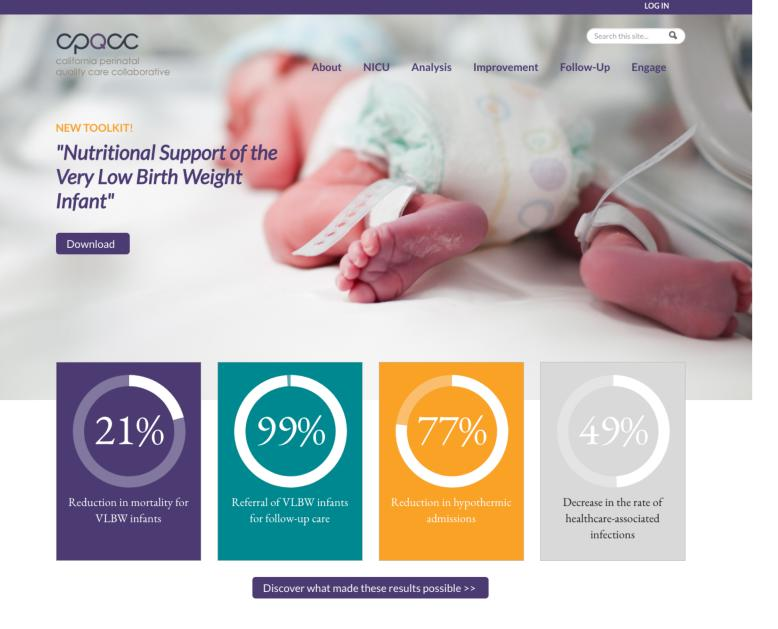
Consistent language

california pe quality care		е		Search this	site Q		
About	NICU	Analysis	Improvement	Follow-Up	Engage		LOG IN
Stay Inforr Training ar	ned nd Webinars	Glo	ssary			:ht	NICU DATA
FAQs Glossary		А				- 1	NICU REPORTS
Connect V	Vith Us	Approp	priate for gestatio	nal age (AGA)		- 1	HRIF
			nt with a birth weight be tational age	tween the 10th-90t	h percentile for	- 8	QI EXTRANET
		В					HELP DESK
		Big Ba l	by				_
		weight o entry int	nt born at 32 weeks of ge f greater than 1,500 gra to the NICU Database i ce one of <mark>eleven specific</mark>	ms. Big Babies are o f they are admitted t	nly eligible for to the NICU and		

NICU Data/Database/Reports – rather than CPQCC Data/Reports

HRIF Data/Reporting System/Reports – no change

Glossary section – under the "Engage" menu



Redesign Goals

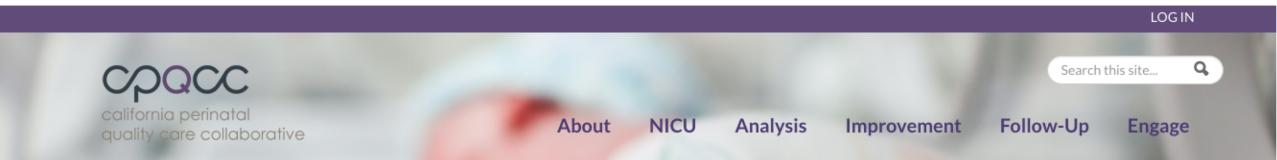
- Clean, streamlined, and engaging design
- Highlight **YOUR** achievements
- Make content easy to find and easy to read




Recruiting NICU Moms for a pilot study

AUG 20, 2018 CPQCC is recruiting mothers of preterm infants currently admitted to the NICU at Lucile

Streamlined structure



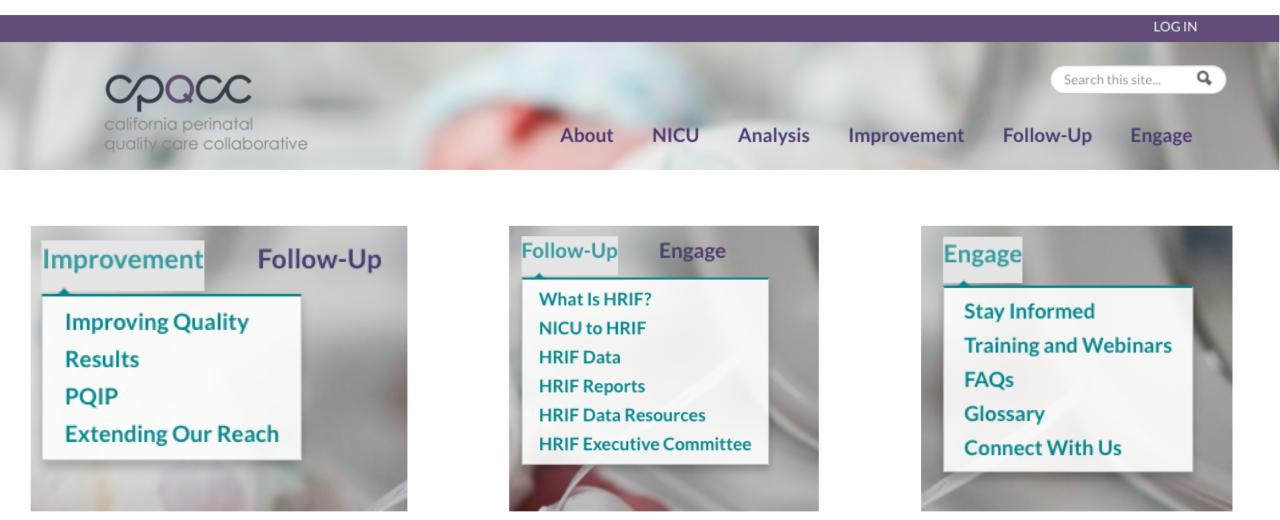


NICU	Analysis
NICUI	Data
NICUE	Reports
NICUI	Data Resources
Comm	ittee Oversight
-	



Analysis Improvement Our Research Priorities Collaborate With Us Our Publications

Streamlined structure



Our Members page

cpacc

california perinatal quality care collaborative About NICU Analysis Improvement Follow-Up Engage

Q,

Search this site...

Who We Are What We Do Membership Becoming a Member Current Members Member Awards Mentorship Program Our Staff

Our Partners News and Events **Our Members**

Our members represent over 90% of the NICUs in California, including all CCS approved intermediate, community, and regional NICUs. These NICUs care for more than 95% of the state's VLBW infants. Improvements in outcomes made by our members have profound and long-lasting impacts for all of California.



Our Staff page

CYQCC


About NICU Analysis Improvement Follow-Up Engage

Who We Are What We Do Membership Becoming a Member Current Members Member Awards Mentorship Program Our Staff Our Partners News and Events

Staff

CPQCC staff are an invaluable part of improving care for vulnerable infants in California.

Leadership





Jeffrey Gould Chief Executive Officer

Susan R. Hintz HRIF Medical Director





Courtney Nisbet Associate Director of Quality



Jochen Profit Chief Scientific Officer



Rebecca Robinson Administrative Director

Our Staff page

Staff



Mihoko Bennett Biostatistician



Janine Bergin Research Assistant



Anjali Chowfla Communications Manager



Xin Cui Biostatistician

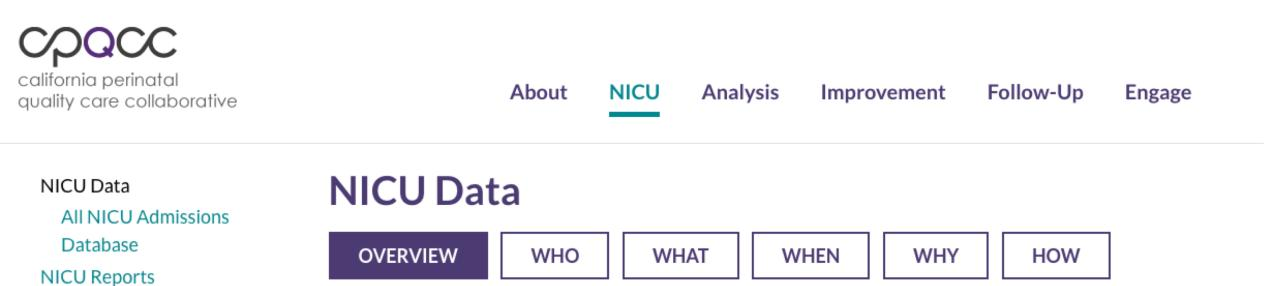


Fulani Davis Program Manager



Ravi Dhurjati Research Scientist

NICU Data page



NICU Data Resources

Committee Oversight

- The NICU Database consists of two major data sets which house critical information on the care provided in member NICUs (NICU data set) as well as on acute transports in and out of these NICUs (transport data set). The data sets are organized by birth year.
- These two data sets cover approximately 95% of the state's very low birth weight infant population and form the backbone of all of the quality improvement and research activities that we undertake.
- The NICU Database tracks episodes of care that begin within the first 28 days of life, known as the perinatal period. Episodes of care starting on the 29th day of life or later are not tracked.
- Data Contacts from our member hospitals enter data into our web-based system on a daily, quarterly, and annual basis. In June of each year, data from the previous calendar year is "closed" in a process called Data Finalization.

Who



The NICU Database is managed by our NICU Data Center team, dedicated program managers, coordinators, and biostatisticians who support members in abstracting, entering, and analyzing their data. The NICU Data Center has also developed a range of online tools designed to assist Data Contacts in entering complete, accurate, and timely data.





Janella Parucha Program Manager



Carolyn Pham Program Coordinator



Grace Villarin Dueñas Associate Director of Data NICU Data NICU Reports NICU Data Resources Committee Oversight What



Important Notes About NICU Database Eligibility:

 We are now offering members access to an optional All NICU Admissions Database, which allows centers to track ALL infants admitted to their NICU and not just those that meet the eligibility criteria listed above. The All NICU Admissions Database is The NICU Database contains detailed information on two distinct populations of live born infants – **Small Babies** and **Big Babies**. Stillborn babies are not eligible for entry into the database. Live-born babies that die within 12 hours of birth, prior to admission into the NICU, are entered into the NICU Database as a "delivery room death."

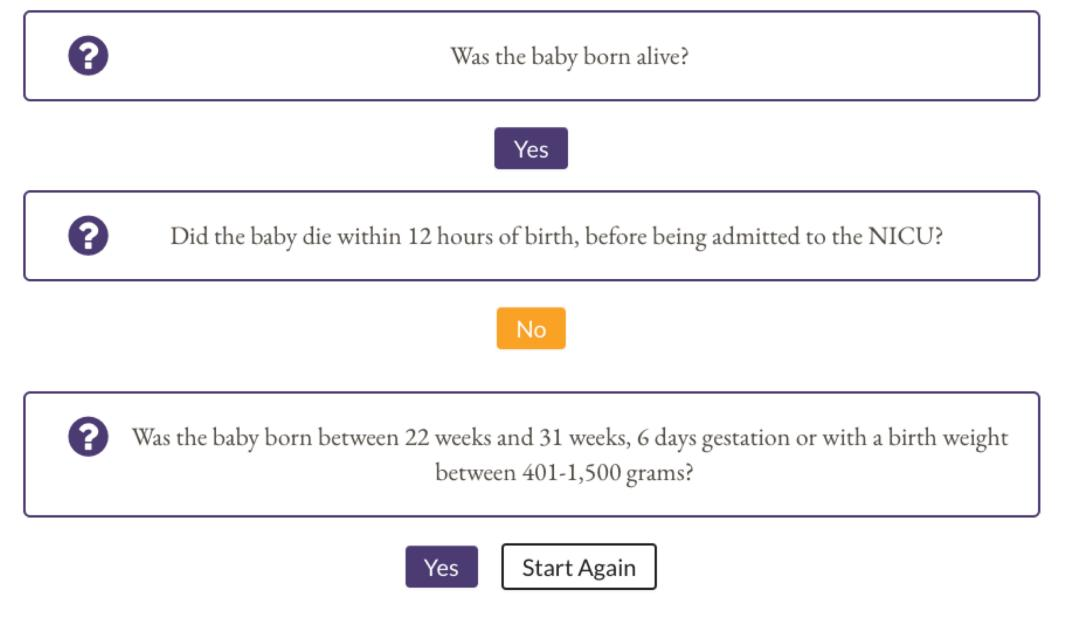
Small Babies

An infant is considered a "small baby" if they:

- Were born between 22 weeks, 0 days and 31 weeks, 6 days of gestation or
- Had a birth weight between 401-1,500 grams

All small babies are eligible for entry into the NICU Database, regardless of whether they were born at your hospital ("inborn") or were born at a different hospital ("outborn") but were acutely transferred to your hospital for care by any service (not just the NICU), as long as the transfer occurred before the baby's 28th day of life.

Is This Baby Eligible?



The baby qualifies as a "Small Baby" and is eligible for entry into the NICU Database.

NICU Data NICU Reports NICU Data Resources Committee Oversight

When

OVERVIEW WHO WHAT

WHY HOW

Use the calendar below to keep track of what data you need to submit and **by when**. Click on the dates to see additional details on data submission requirements.

WHEN

The period between **February 1st - June** 7th **is considered "data finalization".** During this period, member hospitals complete a series of steps to ensure that all data for the previous birth year is entered completely and accurately. At the end of data finalization, CPQCC uses the complete data to generate and submit each hospital's CCS Report on their behalf.

11

Our Data Center team is on hand throughout the data finalization process to assist members in meeting each deadline. In addition, members can refer to our NICU Data Resources.

	January
JAN 1	Start entering data on infants born during the current calendar year on the NICU Data Site
JAN 8	Enter data for all babies born between October-December of the previous calendar year through the NICU Data Site.
JAN 9	Q4 Report available through the NICU Data Site.
JAN 15	Data Finalization Guidelines for the current calendar year released via email. Data Contacts are required to confirm receipt of the guidelines by sending a return email to the CPQCC Data Center

NICU Reports page

california perinatal quality care collaborative



NICU Data NICU Reports NICU Data Resources Committee Oversight

NICU Reports

CPQCC's NICU Reports site allows you to visualize and understand your NICU data and use those insights to drive improvements in NICU care. Below we profile a few of our most exciting types of reports. For more information on available reports >

Dashboard

The Dashboard serves as a launchpad for quality improvement, providing a snapshot of both clinical and operational metrics for each NICU. The dashboard can be used to get a sense of areas where a unit is performing well and areas that may require further attention. Graphs can be downloaded in JPEG or PDF formats for distribution among the NICU team or to hospital leadership.

1	,	ICU Dashboard for Demo Cente	r	2017 20
CU Operations				
Live Births	Inborn Admission Percent	NICU Admissions	CPQCC Small Bables	CPQCC Big Bables
1,580	14.68	244	17	13
@ 📕 Ŧ	0 H T	0 II T	0	@ 📕 💿
Acute Transports-Out	TRIPS @ Destination NICU Admit	TRIPS Change Eval to NICU Admit	Out-the-Door Time to Destination	With at least 1 Major Surgery
9	13.0	4.00	1.23	1
@ 📕 📈 🎟 🗛			@ 📕 📈 🌐	@ 📕 📈 🆽
N Small Babies				
Baby Monitor	Survival w/out Major Morbidity	Growth Velocity	Median PMA at Home Discharge	
Under Development	70.44	11.28	37 / 4	
		@	◈≣⋈⊞₫т	
ANS (JC) Treatment	ROP Exam at Appropriate PMA	Chronic Lung Disease	NEC at this NICU	Home on Human Milk Nutrition
100.	83.33	22.17	0.00	81.82
		⊘∎⊻⊞⊴₹	⊘∎⋈⊞₫т	

NICU Data Resources page





NICU Data NICU Reports NICU Data Resources Committee Oversight

NICU Data Resources

The resources below are designed to assist NICU Data Contacts in abstracting and entering data into the NICU Database as efficiently and effectively as possible. They are organized by birth year. If you have a question regarding any of these resources, please submit a ticket through our Help Desk.

Resources for entering data into the HRIF Reporting System can be found on the Data Resources page under Follow-up.

Formerly the "Downloads" page

2018 Birth Year

- Mandated Changes
- Item Numbers Crosswalk

Data Finalization

- Sample Close-Out Checklist (NOTE: This is just a sample. Each center's checklist must be filled out and submitted electronically through the NICU Data site).
- Still-In-Hospital (SIH) Table
- EDS Instructions and Specifications
- EDS Excel File
- EDS Skeleton CVS File

Manual of Definitions

- Manual
- Manual Appendices

HRIF Data page

california perinatal quality care collaborative	About NICU Analysis Improvement Follow-Up Engage
What Is HRIF?	HRIF Data
NICU to HRIF	
HRIF Data	OVERVIEW WHO WHAT WHEN WHY HOW
HRIF Reports	

HRIF Data Resources

HRIF Executive Committee

INFANT FOLLOW-UP

In order to improve follow-up care for high-risk infants, CPQCC and CCS launched the web-based HRIF Reporting System in 2009, to collect and track data on HRIF programs across California. The reporting system helps:

- HRIF programs compare their activities with other programs throughout the state and identify opportunities for quality improvement
- NICUs reduce long-term morbidity by strengthening their ability to recognize and refer eligible patients to HRIF
- CCS assess site-specific successes in follow-up care, as well as support real-time case management

By connecting the HRIF and NICU databases, CPQCC has helped California to become a leader in enhancing quality along the continuum of care for high-risk infants from birth through the first three years of life. The NICU-level HRIF Report **allows hospitals to track outcomes for high-risk infants discharged from their NICU over the first three years of their lives**. This provides the opportunity for NICUs to see the long-term effects of quality improvement projects. What Is HRIF? NICU to HRIF HRIF Data HRIF Reports HRIF Data Resources HRIF Executive Committee



Who

The HRIF Reporting System is managed by the HRIF Support team. The HRIF Support team is available to assist HRIF Programs in abstracting, entering, and analyzing their data as well as a navigating the state's HRIF system. The team has developed a range of online tools design to assist HRIF Data Contacts in entering complete, accurate, and timely data.

The HRIF team can help you understand:

- How to enter your data (questions about medical eligibility, transfers, and definitions)
- What your data is telling you (questions about the System Tools, HRIF and NICU Summary Reports)

To contact the HRIF Support team for assistance with your data, submit a ticket at our Help Desk.

HRIF Support

For data and reporting questions.



Erika Gray Program Manager



Eileen Loh Software Engineer



Tianyao Lu Biostatistician



Carolyn Pham Program Coordinator

What Is HRIF? NICU to HRIF HRIF Data HRIF Reports HRIF Data Resources HRIF Executive Committee



What



The HRIF Reporting System contains detailed information on all infants and children eligible for follow-up care. Eligibility for HRIF services begins at birth and lasts up until three years of age. Use the flow chart below to determine if a child is eligible for HRIF services and entry into the HRIF Reportign System.



Did the child meet CCS medical eligibility criteria for care in a CCS-approved NICU?

No

Pid the child have a birthweight of less than 1500 grams or a gestational age at birth of less than 32 weeks?



They are eligible for HRIF Services and entry into the HRIF Reporting System.

What Is HRIF? NICU to HRIF HRIF Data HRIF Reports HRIF Data Resources HRIF Executive Committee

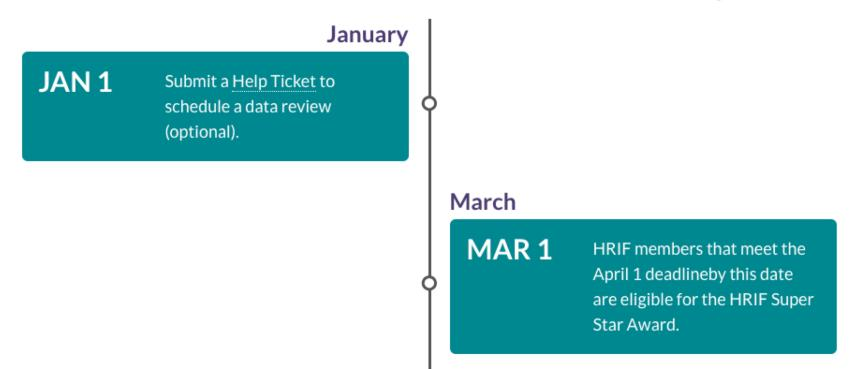


When



Use the calendar below to keep track of what HRIF data you need to submit and by when. Click on the dates to see additional details on data submission requirements. **The period between January 1st - June 7th is considered "data finalization"**. During this period, member HRIF Programs complete a series of steps to ensure that all data for the previous birth years are entered completely and accurately. At the end of data finalization, CPQCC uses the complete data to generate an Annual Report to send to CCS behalf of each HRIF Program.

Our HRIF Support team is on hand throughout the data finalization process to assist members in meeting each deadline. In addition, members can refer to the Data Finalization Process Guidelines and Tools on the HRIF Resource Page.



HRIF Reports page



Search this site... NICU Improvement

Q

Engage

Follow-Up

What Is HRIF? NICU to HRIF HRIF Data **HRIF** Reports

HRIF Data Resources **HRIF Executive Committee**



For more information on the various HRIF reports or for a tutorial on how to use them, please contact Erika Gray, HRIF **Program Manager.**

HRIF Reports

About

The HRIF Reporting System includes reports designed to help HRIF Programs and NICUs turn data into action.

Analysis

Summary Reports

california per quality care of			Risk Info y of Car					ray, Welcome Super Use
Find Patient HRIF Summary	Pending Cases Re HRIF CCS Reports	-	ferral Report ary	Tools	Admin	Help	Sign Out	
			RIF SUMMARY ummary Report is		-			
	HRIF Program	All						\$
	Discharge NICU	All						\$
	Infant's Birth Year	All	\$					
	Infant's Birth Weigh or Gestational Age	All		\$				
	Infant's Qualifying Medical Condition	All		\$				
	Report Name	Select a Re	port			\$		
		View Report						

The Summary Reports provide an overview of the patients registered and receiving follow-up services in an HRIF clinic. The HRIF Summary Report includes data the individual patients seen and followed by an HRIF Program, regardless of where the infants were born or discharged from. The NICU Summary Report includes data on individual patients that a NICU has referred for follow-up care, regardless of the location where they are receiving their follow-up services. These reports are updated in near real-time, allowing sites to access information about their successes and challenges; make comparisons across the state,

HRIF Data Resources page



california perinatal quality care collaborative

About

NICU

Analysis

Improvement



Follow-Up

Search this site...

Engage

Q,

What Is HRIF?

NICU to HRIF

HRIF Data

HRIF Reports

HRIF Data Resources

HRIF Executive Committee



HRIF Data Resources

The resources below are designed to assist HRIF Data Contacts in abstracting and entering data into the HRIF Reporting System as efficiently and effectively as possible. If you have a question regarding any of these resources, please submit a ticket through our Help Desk.

Resources for entering data into the NICU Database can be found on the Data Resources page under NICU.

Medical Eligibility Criteria

 CCS HRIF Program Medical Eligibility Criteria -Flow Chart

Manual and Forms

- HRIF Manual of Definitions
- Referral/Registration (RR) Form
- Standard Visit (SV) Form
- Additional Visit (AV) Form •
- Client Not Seen/Discharge (CNSD) Form

Improvement Results page

california perinatal quality care collaborative

About NICU Analysis

Search this site...

Follow-Up

Q,

Engage

Improving Quality Results PQIP Extending Our Reach

Antibiotic Stewardship

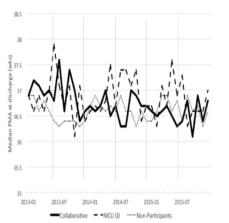
June 2016 to November 2017

Results

Our Antibiotic Stewardship Collaborative included 28 of our member NICUs, the largest group to date, and aimed to reduce antibiotic utilization rates through the application of a bundle of best practices, including routine antibiotic "time-outs" 48-72 hours after obtaining cultures. While a thorough analysis of the data is still underway, preliminary findings indicate that the collaborative group eliminated roughly 11,700 "antibiotic days" across California and safely decreased the antibiotic utilization rate



(AUR) by 13.8%. These improvements helped to decrease the risk of antibiotic resistance and adverse drug events as well as the cost of care at these NICUs.



Optimizing Length of Separation

June 2013 to May 2015

Improvement

20 of our member NICUs participated in the Optimizing Length of Separation Collaborative, which aimed to reduce length of hospital stay by three days for infants born between 27-32 weeks gestational age. Participants were encouraged to use a standardized approach to feeding, discharge planning, and apnea/bradycardia management in order to achieve this aim. By the end of the 18-month collaborative, **participants decreased length of separation by three days** and increased early discharge (before 36 weeks, 5 days) to 41.9% from 31.6%.

Stay Informed page

cpacc					Search t	his site Q		
california perinatal quality care collaborative	Abou	t NICU	Analysis	Improvement	Follow-Up	Engage		
Stay Informed Training and Webinars FAQs Glossary Connect With Us	Stay Informed ALL EVENTS NEWS RESOURCES							
	RESOURCE Nutritional Su the VLBW Infa		;	EVENTS 2019 Data Santa Clar	-	in		
	QI TOOLKIT	SEPTEM	BER 2018	TRAINING		OCTOBER 2018		
	EVENTS 2019 Data Tra Anaheim	ining in		EVENTS 2019 Data Glendale	Training	in		
	TRAINING	осто	BER 2018	TRAINING		OCTOBER 2018		

FAQs page





Stay Informed Training and Webinars FAQs Glossary Connect With Us

FAQs

- Do data definitions in the NICU and HRIF Databases change? How does this happen?
- Does my NICU need to be CCS-approved in order to become a CPQCC member?
- What is the difference between the NICU Database and the All NICU Admissions Database? Are they the same thing?
- How are the annual membership fees determined?
- My NICU does not treat very many VLBW infants. Is there any value in joining CPQCC?

Do data definitions in the NICU and HRIF Databases change? How does this happen?

In the spirit of continuous quality improvement, we are constantly considering changes to the NICU and HRIF Databases, adding new variables, renaming or redefining existing items to stay up to date with evolving care standards, or removing variables that are no longer needed. To minimize confusion, the changes are only pushed to the databases once a year, on January 1st.

Let's use 2019 as an example. Below is how we would go about making changes to the NICU Database for babies born in calendar year 2019. Changes to the HRIF Database follow a similar process.

Glossary page

CAOCC				_	Search this site Q	
california perinatal quality care collaborative	About	NICU	Analysis	Improvement	Follow-Up	Engage
Stay Informed Training and Webinars FAQs	Glossary					
Glossary Connect With Us	Α					
	Appropriate for gestational	age (AGA)				
	An infant with a birth weight betwee	en the 10th-9	0th percentile for	r their gestational age		
	В					
	Big Baby					
	An infant born at 32 weeks of gestati for entry into the NICU Database if			0 0	0 0	s are only eligible

conditions/treatments.

С

CCS

California Children's Services. The unit within California's Department of Public Health responsible for children with special medical needs, including those admitted into the NICU and those requiring follow-up care after discharge through an HRIF Program.

Have Website Feedback?

Contact Anjali Chowfla at anjali@cpqcc.org.



Email Communication

Our goal: fewer but better quality emails



Reducing volume

Limiting emails to no more than one per week.



Topic specific groups

Receive emails pertaining to the specific topics you are interested in.



What you need to and want to know

Soliciting ideas for a memberdriven newsletter.



Topic specific groups

1 Data

- Data Finalization reminders
- Resources for data abstraction and entry
- Data awards
- Training and webinars



Volunteer Committees

- Requests for guidance
- Meeting information



- Tips on how to use reports
- Push/alert reports in development!



Membership Information

- CPQCC announcements
- New opportunities for members
- Fee information



Quality Improvement

- New collaborative projects
- QI tools and education
- Toolkits

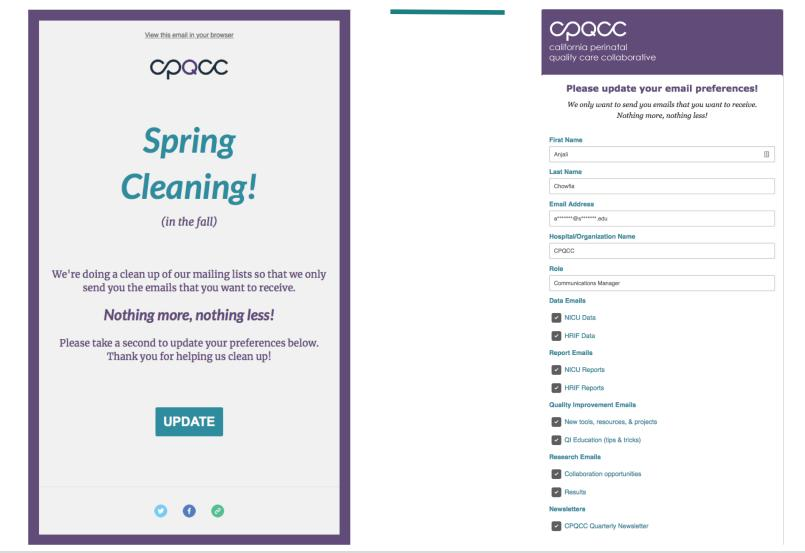


Research

- Study enrollment
- Publications and results



Mailing list cleanup



california perinatal **quality** care collaborative

cpacc

Quarterly Newsletters



- Quarterly e-newsletters
- Themed? Educational? Resource based?

What do you need and want to know?

Email anjali@cpqcc.org or find me during lunch!



Why did we ask you all of those questions?



- We know that data collection is burdensome, we want to know how burdensome!
- Many sites have expressed that hospital leadership does not understand or support the time and effort required for data abstraction/entry
- Survey responses will allow us to tailor our support to you and make recommendations on ideal team composition/structure and time allocation







Response Rate





NICU teams

HRIF teams



Preliminary Results

Who do you think should be on the data team?

> 31% RN

6% Data Analyst

10% MD

How many people are on your data team?

34% 1 person

31%

2 people

9% 3 people

Preliminary Results

How often are you abstracting data? 40% Weekly 20% Varies 9% Daily

How many hours do you spend abstracting data per session?

33% 4-8 hours

23%

< 4 hours

2 % 8-16 hours

california perinatal quality care collaborative

CPQCC

Preliminary Results

How often are you entering data?

> 44% Weekly

23% Varies

16% Monthly How many hours do you spend entering data per session?

46% 4-8 hours

19%

8-16 hours

| 7%
< 4 hours

california perinatal **quality** care collaborative

cracc

Preliminary Results

How often are you tracking data? 38% Weekly 20% Monthly 6% Varies

How many hours do you spend tracking data per session?

60% < 4 hours

13%

16-24 hours

3% 4-8 hours



- Revised questions will be included in training evaluation
- Total of 8 questions
- < 5 min time commitment